

LED150CC/5K 100-277V MOGUL

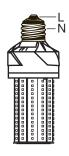


WARNING

- ·To reduce the risk of death, personal injury, property damage from fire, electric shock, falling parts, cuts/abrasions, and other hazards read all warnings and instructions included with and on the lamp box and all lamp labels.
- · Before installing, servicing, or performing routine maintenance upon the equipment, follow these general precautions.
- · If you are unsure about the installation or maintenance of the luminaires, consult a qualified electrician.
- · Turn off the power when you perform any maintenance.
- · Verify that supply voltage is correct by comparing it with the luminaire label information.

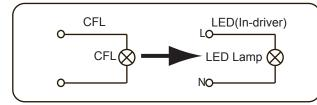
INSTALLATION

- 1. Turn off Power Source.
- 2. Remove the CFL, MHL, or HPS.
- 3. Install the LED lamp.
- · See figures (1) (2) (3)
- 4. Turn on the power switch.

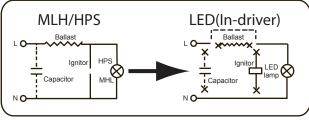








Figure(2)



Figure(3)

DAMAR®